







# Using this Activity Book – For the Educator

This activity book is designed to supplement the information provided in the *A to Z from a Tree, Illinois Fall Colors, Illinois' Forestry Industry* and *Illinois Trees: Seeds and Leaves* posters from the Illinois Department of Natural Resources (IDNR). When using this activity book, students will become familiar with many characteristics of trees, industries related to trees and products made from trees. The information and activities included in this activity book can assist your students in meeting the Illinois Early Learning and Development Standards listed below. Although it is not necessary to have a copy of the posters named above in order for students to complete the activities, the posters are available through the IDNR Publications page at https://dnr2.illinois.gov/teachkids/.

### Targeted Grades:

prekindergarten through three

Illinois Early Learning and Development Standards Supported:

science: 12.A.ECa, 12.A.ECb, 12.C.ECa

### Supplement to:

A to Z from a Tree poster


llinois Fall Colors poster

llinois 'Forestry Industry poster

lllinois Trees: Seeds and Leaves poster

### Scientific Names

The scientific name is the official name for each living thing. It is made up of two parts: the genus name (written first) followed by the species name. Your scientific name is *Homo sapiens*. The scientific name is always written in Latin. When written or printed, it is either in italics or underlined. Scientific names help scientists to communicate. In this activity book, the first time a living thing's common name is used, its scientific name is also shown (in parentheses).



Wood carving artwork of leaf on cover courtesy of Springfield artist Ken Blankenberger.

Equal opportunity to participate in programs of the Illinois Department of Natural Resources (IDNR) and those funded by the U.S. Fish and Wildlife Service and other agencies is available to all individuals regardless of race, sex, national origin, disability, age, religion or other non-merit factors. If you believe you have been discriminated against, contact the funding source's civil rights office and/or the Equal Employment Opportunity Officer, IDNR, One Natural Resources Way, Springfield, IL 62702-1271; 217/785-0067; TTY 217/782-9175. Printed by the Authority of the State of Illinois.


Illinois 'Forest Facts Grades PreK-3 © 2020, Illinois Department of Natural Resources

Printed by the Authority of the State of Illinois • 08/20 • DNR-ED-210010 • web

# Tree Time

Trees are found in all parts of Illinois. They grow in cities and in the country. Trees are plants that can be very large and live for a long time. They have roots in the ground. Their leaves, branches and trunk are above ground. The trunk is a hard part that supports the tree. The leaves make the food for a tree.

Label the trunk, roots and leaves on this tree. Find a branch and label it, too.



## Illinois' Trees

Think about the trees you have seen in Illinois. How many types of trees in our state do you know? Write the number here. \_\_\_\_\_

There are actually more than 250 types of trees growing in Illinois! Some are native to Illinois. They grow here naturally. Some are not native. They have been brought to Illinois from other places.

We have a tree to represent our state, too. It is called our State Tree. The white oak (*Quercus alba*) is Illinois' State Tree. It can get very large. It produces a lot of shade, and its acorns are good food for wildlife. White oak wood is used for lumber, furniture and other products. Color this white oak leaf.



Let's learn about some other trees that grow in Illinois.

# bald cypress

The bald cypress (*Taxodium distichum*) grows in swamps and wet places. It has leaves that look like needles. These leaves turn brown and drop from the tree in the fall. This tree can grow to more than 100 feet tall.



### white pine

The leaves of the white pine (*Pinus strobus*) grow in bundles of five. These long, thin, bluegreen leaves are called "needles." Pine trees have leaves all year long. The white pine can grow to more than 100 feet tall.




Sugar maple
The sugar maple (Acer saccharum) got its name from its sap that is used to make maple syrup. This tree can grow to about 80 feet tall. Its leaves turn orange, red or yellow in the fall before they drop from the tree.




### white ash

The white ash (Fraxinus americana) can be about 100 feet tall. It grows around rivers and in woods. Its leaves are made of several leaflets (see pages 6-7). The strong wood of this tree is used to make many products, including furniture, tool handles and baseball bats.



### sycamore

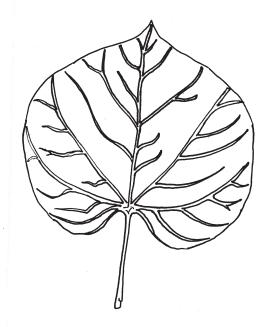
The red-brown bark of the young sycamore tree (Platanus occidentalis) flakes off when it gets older. The white inner bark of the tree can then be seen. The sycamore tree grows near water. It can be more than 100 feet tall.




# Know the Leaves

A leaf can often be used to identify a tree. You need to know the types of leaves to help you identify them. The thin leaves of pines look like needles. You saw these leaves on page five. Other leaves are either simple or compound.

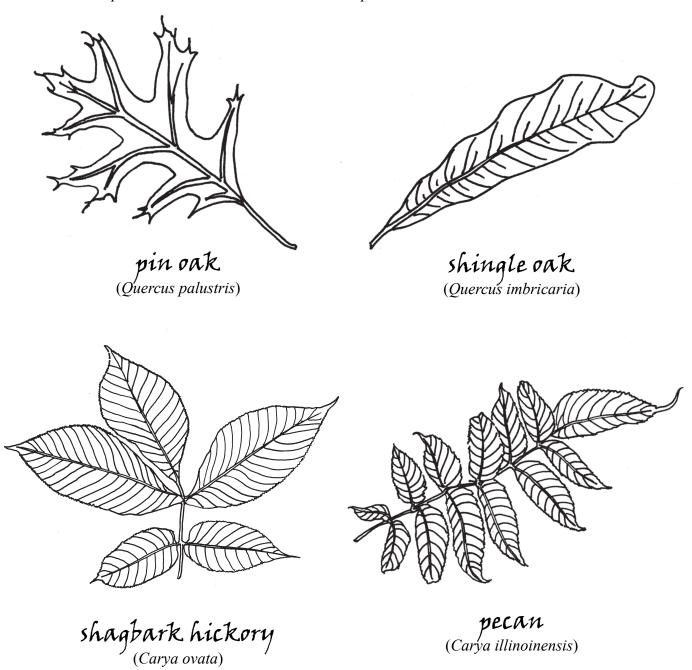
A simple leaf has only one main part. This part attaches by a stalk to the branch. Oaks, sycamores, maples, redbuds (*Cercis canadensis*) and sweet gums (*Liquidambar styraciflua*) are just some of the trees with simple leaves.



A compound leaf has many small leaflets. Each leaflet attaches to a stalk. The stalk attaches all of the leaflets to the branch. Compound leaves are found on ash, hickory, black walnut (*Juglans nigra*), locusts and other kinds of trees.



Circle the simple leaves. Draw a box around the compound leaves.



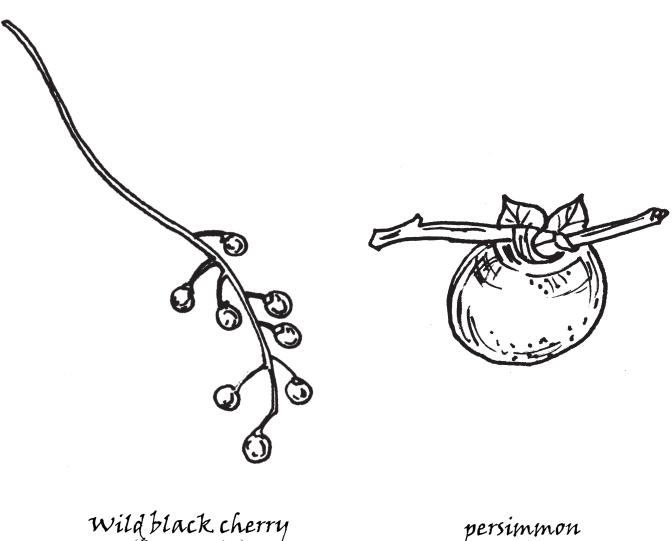
Draw a pine needle.

# Tree Transport

Trees produce seeds in order for more trees to grow. Trees can't move from place to place, but they need their seeds to be able to move. If the seeds fall next to the parent tree, they will have to share food, water, space and sunlight in order to grow. None of the trees will be able to grow well. Tree seeds can't move on their own. They need help from wind, water and animals.

### **Fruits**

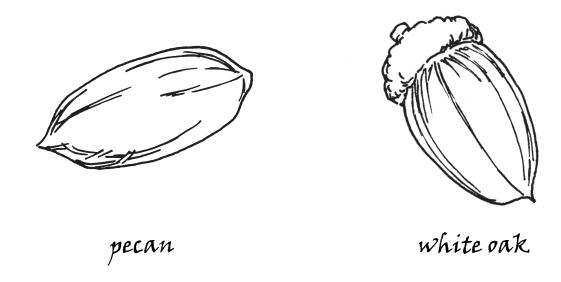
Fruits are protective covers that contain seeds. You probably have eaten the fruit of an apple tree (Malus pumila). You know that there is a soft outer part with the seeds inside. In nature, if an animal eats an apple, it eats the seeds, too. The animal can break down the soft part of the apple but not the seeds. Wild black cherry (Prunus serotina) and persimmon (Diospyros virginiana) trees have soft fruits with seeds inside. Animals like to eat these fruits.



Wild black cherry
(Prunus serotina)

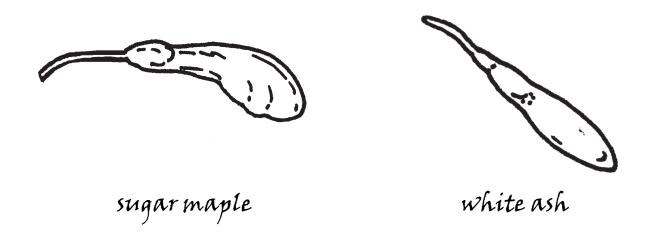
### Nuts

Some fruits are called "nuts." A nut has a hard shell with a single seed inside. Most nuts are good food for animals. As an animal carries a nut away, it may drop it. For example, if a bird picks up an acorn and flies away, the acorn may slip from the bird's beak in flight. It has moved the seed away from the parent tree. A squirrel may bury acorns in the fall and not return to eat all of them. The squirrel has moved the acorns and planted them, too!



### Winged Fruits

"Wings" on seeds help the wind to carry them away. Sometimes they land in a river or stream. Water can take them even further from the parent tree.



Color Change

Fall is a beautiful time of year in Illinois. Leaves change color from green to red, yellow, purple, brown and orange. Do you know why leaves change color?

There are several things that happen to make leaves change color.

In the fall, with each passing day the amount of sunlight gets less. The sun is not as high in the sky as it is in summer, either. There is a chemical in leaves that makes food for the tree. The chemical is called chlorophyll. It gives leaves their green appearance. As the amount of daylight gets shorter in fall, chlorophyll starts to disappear. Other chemicals in the leaves now show up.

In some tree leaves, food is produced on bright, sunny fall days. The food may not be moved out of the leaves to the other parts of the plant as fast as it is in summer, though. The more food trapped in the leaves, the more colorful they are.

Weather helps to determine how colorful leaves will be. Plenty of rainfall in the summer helps trees to have healthy leaves. Healthy leaves have beautiful fall colors. Bright, sunny skies in late summer and early fall help to make red, yellow and orange leaf shades. Having many cloudy days in late summer and early fall may lead to more gold and yellow fall colors.

Leaf color can also be affected by the type of soil the tree is growing in. If there is not much rain in the fall, the leaves may drop from the trees without changing color. If temperatures get too cold, leaves may die without changing color.



# Let's Review

Fill in the blanks with the letters needed to make the correct word.


1. Leaves change c l in the fall.
2. The colors that leaves change to includer ae,e andeo
3. W te can affect leaf color.
4. A ce c a c alled chlorophyll makes food for the leaves and causes them to appear green.
5. Leaf color can be controlled by the type of sl that a tree grows in.
Write your answers on the lines.
6. If there is a lot of rainfall in the summer, and a lot of sunshine in early fall, should trees have many colorful leaves?
7. What are two reasons that leaves might not change color at all?
8. Tell about a beautiful tree that you have seen in fall.

# Color Fall

Trees in Illinois that have red, orange and red-brown leaves in fall include red oak (*Quercus rubra*), sugar maple, flowering dogwood (Cornus florida), persimmon and sweet gum.

Trees with leaves that turn bright orange and yellow include sugar maple, cottonwood (*Populus* deltoides), wild black cherry, ash, buckeye, birch, hickory, sassafras (Sassafras albidum) and tulip poplar (*Liriodendron tulipifera*).

Color each of the leaves on these two pages with one of its correct fall colors.




sweet gum

The star-shaped leaves of this tree make it easy to identify.

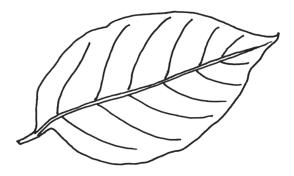


sassafras

Sassafras leaves grow in three different shapes.

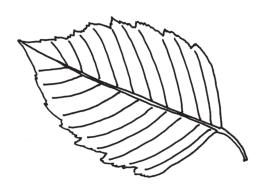


tulip poplar
The flowers of this tree look like tulips.




flowering dogwood

Dogwood trees are often grown in yards for their beauty.



river birch
(Betula nigra)

The river birch grows along rivers and streams and has red-brown bark that peels from the trunk.



Ohio buckeye
(Aesculus glabra)

The Ohio buckeye grows in woods and is used to make paper pulp.

## Forest Uses

Forests and trees help us in many ways. They provide homes and food for wildlife. They put oxygen into the air. They help stop erosion. They can block the wind and provide shade for cooling. They can hold water in the soil. Forests are places we like to visit. Forests and trees are also important to the jobs of some people in Illinois.

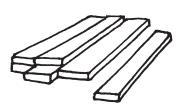
One type of forestry industry is to grow trees. Tree nurseries grow trees that people can buy to plant in their yard. Christmas trees are raised on tree farms. People buy these trees to use in their homes during the winter holiday season. Trees may be grown so that they can be cut down and used to make products. Pears (*Pyrus communis*), pecans, walnuts and apples are a few of the products we obtain from trees grown to raise food.

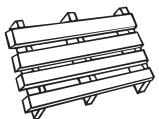






Some Illinois companies make products from trees. Lumber, wooden tool handles, wooden pallets, furniture and kitchen cabinets are produced from trees. Sawmills provide jobs to people, too. Sawmills turn trees into lumber.

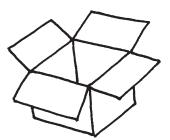


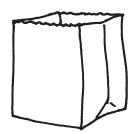




Paper is made from trees, and paper is made into many other products. Making paper and all the other items from it gives jobs to people in Illinois. Envelopes, cardboard boxes, paper bags and writing paper are some of the items produced from paper.







Forests are related to jobs through recreation. People like to go to the forest to hunt, fish, camp and hike. They like to find morels and nuts in the forest. How are jobs related to these activities? Stores sell camping, hunting and fishing equipment. They sell books to help you learn about what you see when you hike. Conservation officers work in the forest to make sure that laws are not being broken. What other jobs can you think of that are related to forests?



### Label each of the pictures. Use the terms listed below.

boards	cardboard box	chair
envelope	hiker	morel
pallet	paper bag	pear
tent	tree sapling	walnut

About 68,000 people in Illinois work in jobs that relate to forests. These industries sell more than \$29 billion dollars of products each year. Here are more facts about forestry industries. For each item listed below, rank the numbers from highest (1) to lowest (3).

Number of Jobs		Rank
forestry lumber and wood products paper products	743 16,430 50,874	
Number of Businesses		Rank
forestry lumber and wood products paper products	148 1,177 707	

# Making a Product

Did you ever wonder how a tree becomes a product that you use? Here's how some Illinois businesses are involved in the process of turning trees into molding. Molding is a trim added to walls and furniture.




1. A landowner has trees for sale.



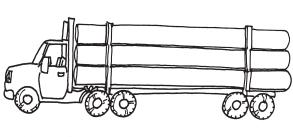
A person who buys trees comes to visit.

The buyer offers the landowner a price.

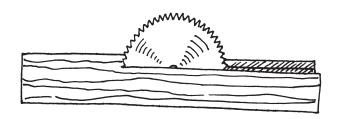
If the landowner agrees, the trees are sold.



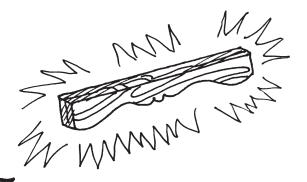
**3.** A logging crew comes to cut down the trees.




4 The logs are taken to a sawmill.



**5.** At the sawmill, the logs are cut into lumber.



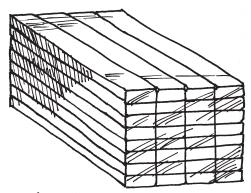
7. Now the boards are formed into molding.



**7.** The furniture is sold to people who sell furniture.



The landowner plants more trees to replace those that were cut down.



6. The boards are dried.



**%.** The molding is sold to people who make furniture.



**10.** People buy the furniture and use it.

### What Do You Think?

what would happen if the fandowner did not
plant more trees to replace those that were cut
lown?

# Tree Products

Did you know that hundreds of products are made from trees? It's true. These products come from every part of a tree. Many products are made from cellulose. Cellulose makes up the cell walls of plants. It is also the hard part of wood.


### Here are some examples of tree products.

#### Bark

animal bedding
bulletin board
drugs
garden mulch
glue
inner core of baseballs
oils
shoe polish















carpets
cosmetics
eyeglasses frames
floor tiles
football helmets
hairbrush handles
hard hats
luggage
plastic
suntan lotion
tool handles

toothpaste









### Roots and Leaves

oils oxygen shade teas



### Sap and Gum Products


chewing gum crayons drugs dyes fireworks glue paint perfume rubber tires








#### soap sugar and syrup





#### Solid Wood Products

barrels
baseball bats
baskets
charcoal
fence posts
firewood
furniture
guitars
lumber
pencils
toothpicks



### **Wood Pulp Products**

books
cardboard boxes
disposable diapers
newspapers
notebook paper
paper towels
paper plates
postage stamps
tissues
toilet paper






Look at the lists of items above. Circle the name of every tree product that you have used today. Underline the name of every tree product that you have used in the past week.

### List three other tree products that you have used in the past week.

1			
2.			
3.			

# Illinois Trees and Their Products

Tree products are important to people and to wildlife. The trees named on these two pages are commonly found in Illinois. Read about the items that these trees provide for people and wildlife.



### black walnut

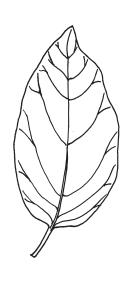
The wood is used in furniture and cabinets. The nuts are eaten by people and wildlife.



(Juniperus virginiana) Red cedar wood is used to make clothing chests,

pencils and fence posts.






#### persimmon

Golf club heads and pool cue sticks are made from the wood. The fruits are eaten by people and wildlife.







sassafras
The roots of this tree are used to make tea. The wood is turned into fence posts. It is often planted in yards for its beauty and to provide shade. Its fruits are eaten by wildlife.



shagbark hickory
Hickory wood is used in tool handles, baseball bats and to produce chips to burn and add flavor to grilled meats. The nuts are eaten by people and wildlife.

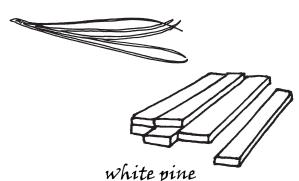


picture frames and lumber. The tree is planted in yards for its beauty and shade. Wildlife eat its seeds.



### white oak

Lumber, furniture, fence posts, barrels, cabinets and flooring are just some of the products made from white oak wood. This tree is often planted for its beauty and shade. The nuts are good food for wildlife.



White pine White pine wood is used to make lumber. These trees are also planted for their beauty and for the shade they provide. Their seeds are eaten by wildlife.

### Think About It

1. List three things that would happen if we didn't have trees.
2. How can we make sure that we always have trees?

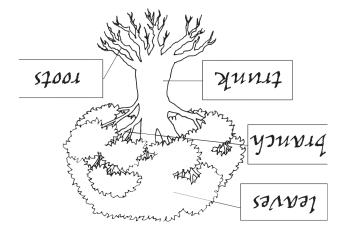
# Test Yourself

Let's see what you've learned from this book. Circle the correct answer to each question.

1. What is a tree? A tree is	·	
an animal	a mushroom	a plant
2. How long do trees live? Trees	can live for	
many years	only one year	only 10 years
3. Trees have many parts. Their n	nain parts are the leaves, branches, roo	ots and
spine	trunk	petals
4. The trunk of a tree is	·	
woody	soft	below ground
5. A tree can grow to		
one foot tall	20 feet tall	more than 100 feet tall
6. A tree makes its own food. The	green part of a tree makes the food.	What is that green part?
leaf	trunk	branch
7. Trees have either simple or cor	npound leaves. If a leaf is made of on	e main part, it is
	compound	simple
8. Trees need help moving their s away from the parent tree?	eeds. Which of the following choices	does not help tree seeds move
wind	fire	animals
9. Which of the following choices	s does not affect the color of fall leave	es?
amount of snowfall in winter	amount of rainfall in summer	type of soil
10. What is Illinois' State Tree?		
white ash	white pine	white oak

# Answers

page 3 \_\_\_\_\_

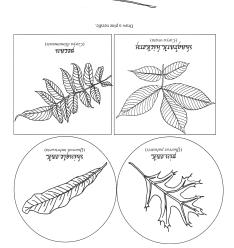


Answers will vary for the sentence.

pages 4-5 \_\_\_\_\_

number: Answers will vary.

pages 6-7 —



pages 10-11 \_\_\_\_\_

8) Answers will vary.

early in the year;

7) not enough rainfall; temperature too cold

9) \lambda 62:

2) soil:

4) chemical;

3) Weather;

2) orange, red, yellow;

1) color;

pages 14-15\_\_\_\_\_

Jine 4) morel, hiker, tent

line 3) envelope, cardboard box, paper bag;

line 2) boards, pallet, chair;

line 1) tree sapling, pear, walnut;

**Number of Jobs:** 

paper products - 1

Jumber - 2;

forestry - 3;

**Number of Businesses:** 

paper products - 2

lumber - 1;

forestry - 3;

pages 16-17\_\_\_\_\_

Answers will vary but should include the idea that we might run out of trees to use.

pages 18-19\_\_\_\_\_

Answers will vary.

pages 20-21 \_\_\_\_\_

forests.

2) Answers will vary and may include the ideas that we should replace what we take by planting more trees and that we should preserve our

I) Answers will vary and may include the ideas that there would be no tree products, there would be less oxygen in the air.

page 22 \_\_\_\_\_

10) white oak

9) amount of snowfall in winter

8) fire

J) simple

6) leaf

 $\delta$ ) more than 100 feet tall

yboow (4

3) trunk

2) many years

1) a plant



### **Illinois Department of Natural Resources**

Division of Education One Natural Resources Way Springfield, IL 62702-1271 217-524-4126

https://www2.illinois.gov/dnr/education/Pages/default.aspx dnr.teachkids@illinois.gov